

Cambridge International Examinations

Cambridge International General Certificate of Secondary Education

	CANDIDATE NAME		
	CENTRE NUMBER	CANDIDATE NUMBER	
¢ *	CHEMISTRY		0620/62
- 			
- <u></u>	Paper 6 Alterna	itive to Practical	May/June 2014
5			1 hour
8 7	Candidates ans	swer on the Question Paper.	
7	No Additional M	laterials are required.	

READ THESE INSTRUCTIONS FIRST

Write your Centre number, candidate number and name on all the work you hand in.Write in dark blue or black pen.You may use an HB pencil for any diagrams or graphs.Do not use staples, paper clips, glue or correction fluid.DO **NOT** WRITE IN ANY BARCODES.

Answer **all** questions. Electronic calculators may be used. You may lose marks if you do not show your working or if you do not use appropriate units.

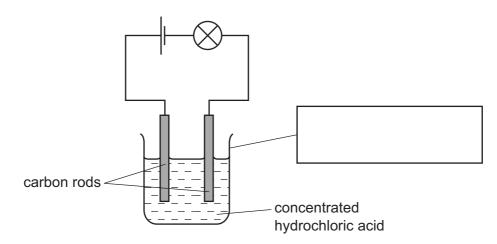
At the end of the examination, fasten all your work securely together. The number of marks is given in brackets [] at the end of each question or part question.

The syllabus is approved for use in England, Wales and Northern Ireland as a Cambridge International Level 1/Level 2 Certificate.

This document consists of 12 printed pages.



1 A student investigated the effect of using electricity to break down a solution of concentrated hydrochloric acid using the apparatus shown.

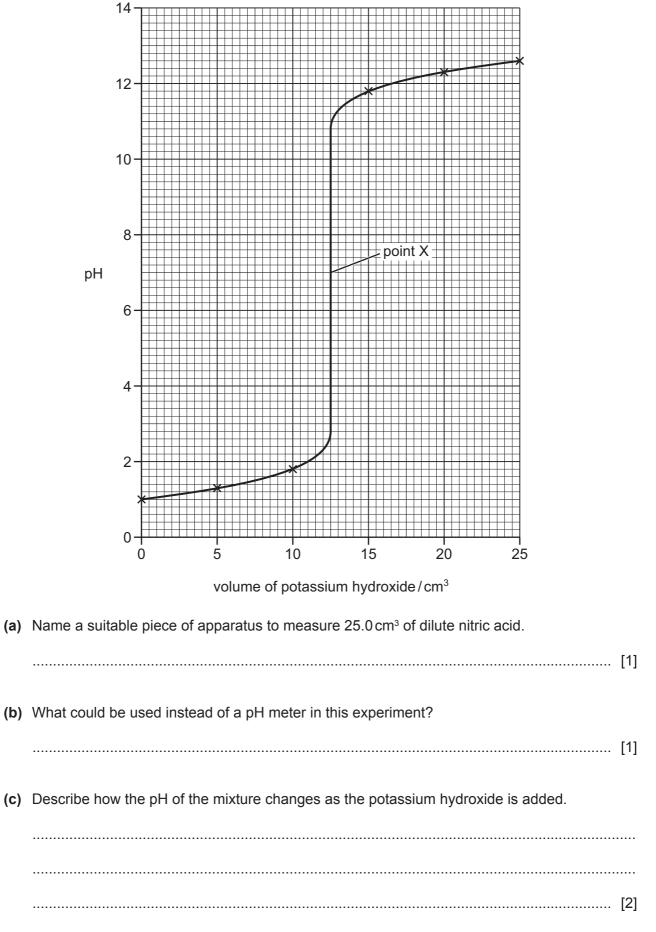


During the experiment, bubbles were observed at both carbon rods.

- (a) Complete the box to identify the piece of apparatus used. [1]
- (b) (i) Name the process that occurs when electricity is passed through concentrated hydrochloric acid.
 [1]
 (ii) What is the purpose of the carbon rods?
 [1]
 (c) Name one of the gases formed and state a test for this gas.
 name
 test
 result
- (d) Draw a diagram of different apparatus that could be used to collect the gases formed at the carbon rods.

[Total: 7]

2 The graph shows the change in the pH when aqueous potassium hydroxide is added to 25.0 cm³ of dilute nitric acid to form a solution of potassium nitrate. A pH meter was used.



© UCLES 2014

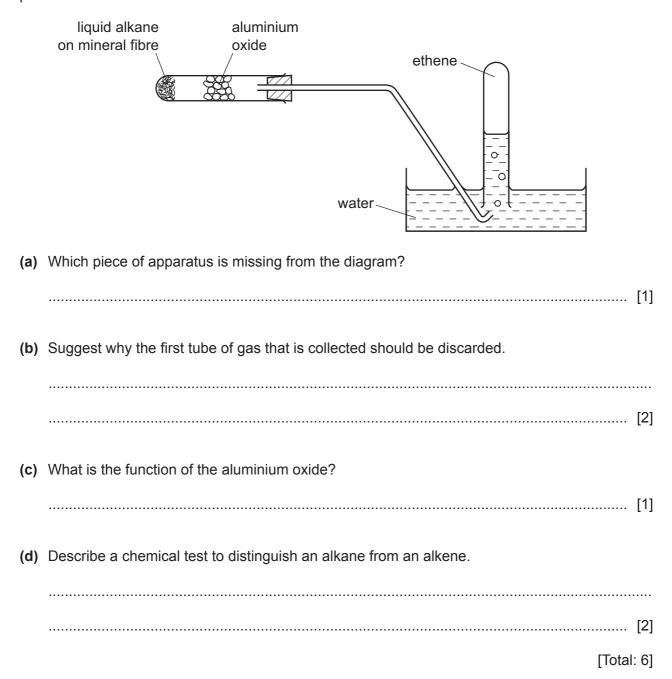
[Turn over

(d) (i)	What has happened at point X?
		[1]
(i	i)	What volume of aqueous potassium hydroxide had been added to the mixture at point X?
(ii	i)	What conclusion can you draw about the concentrations of the dilute nitric acid and the aqueous potassium hydroxide? Explain your answer.
		[3]
	-	gest the effect of heating the solution of potassium nitrate to boiling point and then heating a further ten minutes.
	••••	

[Total: 12]

4

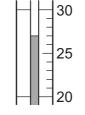
3 Long-chain alkanes can be cracked to form short-chain alkenes. The apparatus below was used to produce ethene.

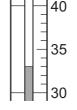


- 4 A student investigated the temperature rises produced when different lengths of magnesium ribbon reacted with excess dilute sulfuric acid. Five experiments were carried out.
 - (a) Experiment 1

Using a measuring cylinder, 20 cm³ of dilute sulfuric acid was added to a beaker. The initial temperature of the solution was measured. A 2 cm length of magnesium ribbon was added to the acid in the beaker and the mixture stirred with a thermometer. The highest temperature reached was measured.

Use the thermometer diagrams to record the initial and highest temperatures in the table on page 7.





initial temperature

highest temperature

(b) Experiment 2

Experiment 1 was repeated, using a 3 cm length of magnesium ribbon. Use the thermometer diagrams to record the initial and highest temperatures in the table.

(c) Experiments 3, 4 and 5

Experiment 1 was repeated, using a 4 cm length, a 6 cm length and a 7 cm length of magnesium ribbon. Use the thermometer diagrams to record the temperatures in the table. Complete the table of results.

Experiment	thermometer diagram	initial temperature /°C	thermometer diagram	highest temperature /°C	change in temperature /°C
1					
2					
3					
4	30 				
5					

[5]

(d) Plot the results on the grid below. Draw a best fit straight line graph. 30 20change in temperature /°C 10-0. 0 1 2 3 4 5 6 7 8 length of magnesium ribbon/cm [4]

(e) From your graph, deduce the temperature change expected if Experiment 1 was repeated using an 8 cm length of magnesium ribbon.
 Show clearly on the grid how you worked out your answer.

.....[3]

(f) Give **one** expected observation, other than temperature rise, when magnesium reacts with dilute sulfuric acid.

......[1]

8

9

(g)	(i)	Which experiment gave the greatest change in temperature?
	(ii)	Suggest why the change in temperature was greatest in this experiment.
(h)		at difference would be observed if Experiment 1 was repeated using an equal mass of nesium powder? Explain your answer.
(i)	-	gest the temperature change expected if Experiment 1 was repeated using 40 cm ³ of dilute uric acid.
		[1]

(j) Draw a diagram of apparatus you could use to collect and measure the volume of gas given off in the reaction.

[2]

(k) State **one** source of error in the results obtained in the experiments. Give **one** improvement to reduce this source of error.

error	
improvement	
	[Total: 22]

5 A mixture E was analysed. E consisted of two solids, F and G. Solid F was ammonium chloride which is water-soluble and solid G was insoluble. The tests on E and some of the observations are in the following table. Complete the observations in the table.

	tests	observations
tests on mixture E		
(a) A	ppearance of mixture E .	white solid
 (b) Mixture E was heated gently then strongly. The gas was tested with damp pH indicator paper and the test-tube left to cool. 		
Mixture E was added to distilled water in a boiling tube and shaken. The contents of the boiling tube were filtered. tests on the filtrate		
(c) (i	 Aqueous sodium hydroxide was added to the filtrate. The mixture was heated. The gas given off was tested with damp pH indicator paper. 	
(i	ii) Silver nitrate solution was added to the filtrate followed by about 1 cm³ of dilute nitric acid.	

tests	observations	
tests on the residue		
(d) The residue was transferred from the filter paper into a test-tube. Dilute hydrochloric acid was added to the residue.	rapid effervescence	
The gas given off was tested.	limewater turned milky	
The solution in the test-tube was divided into two portions.		
(e) (i) Several drops of aqueous sodium hydroxide were added to the first portion of the solution.	white precipitate	
Excess aqueous sodium hydroxide was then added to the mixture.	precipitate dissolved	
(ii) Several drops of aqueous ammonia were added to the second portion of the solution.	white precipitate	
Excess aqueous ammonia was then added to the mixture.	precipitate dissolved	

(f) What conclusions can you draw about solid G?

.....[2]

[Total: 7]

6 Cerussite is an ore of lead. Cerussite is lead carbonate, PbCO₃.

In the reactivity series, lead is between iron and copper.

Plan an investigation to obtain a sample of lead from a large lump of cerussite.

You are provided with common laboratory apparatus and chemicals.

[Total: 6]

Permission to reproduce items where third-party owned material protected by copyright is included has been sought and cleared where possible. Every reasonable effort has been made by the publisher (UCLES) to trace copyright holders, but if any items requiring clearance have unwittingly been included the publisher will be pleased to make amends at the earliest possible opportunity.

Cambridge International Examinations is part of the Cambridge Assessment Group. Cambridge Assessment is the brand name of University of Cambridge Local Examinations Syndicate (UCLES), which is itself a department of the University of Cambridge.